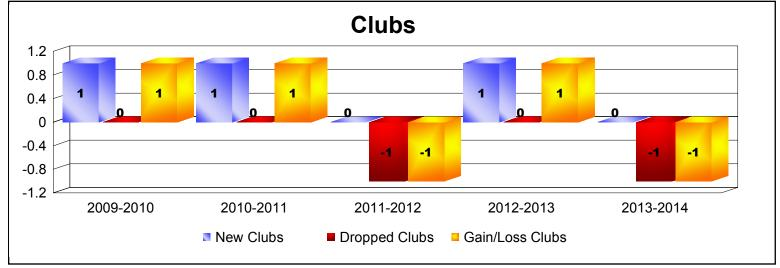
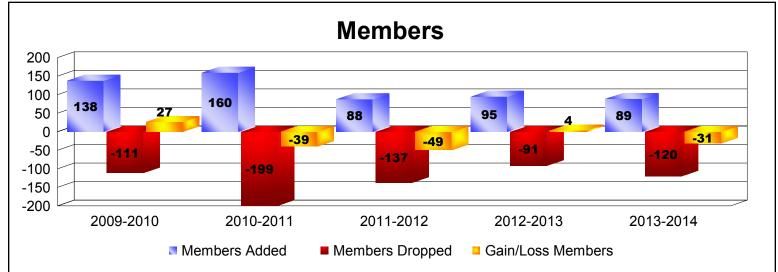
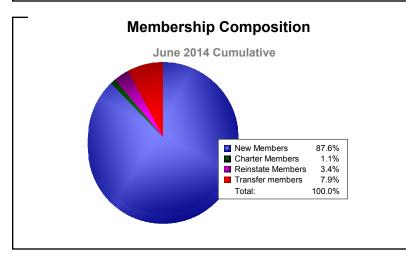
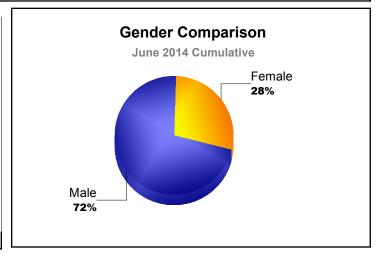
District 11 B1 As of June 2014 Cumulative

Year	New Clubs	Dropped Clubs	Gain/ Loss Clubs	New Members	Charter Members	Reinstate Members	Transfer Members	Total Member Added	Total Members Dropped	Gain/ Loss Members
2009-2010	1	0	1	106	23	2	7	138	-111	27
2010-2011	1	0	1	122	26	6	6	160	-199	-39
2011-2012	0	-1	-1	82	0	2	4	88	-137	-49
2012-2013	1	0	1	64	23	1	7	95	-91	4
2013-2014	0	-1	-1	78	1	3	7	89	-120	-31
Average	1	0	0	90	15	3	6	114	-132	-18









MBR0065 Page 1 of 1 9/2/2014 12:32:02PM